
Adding Petals **Addition Facts**

Created by Deirdre Smith of JDaniel4's Mom



Adding Petal Addition Facts

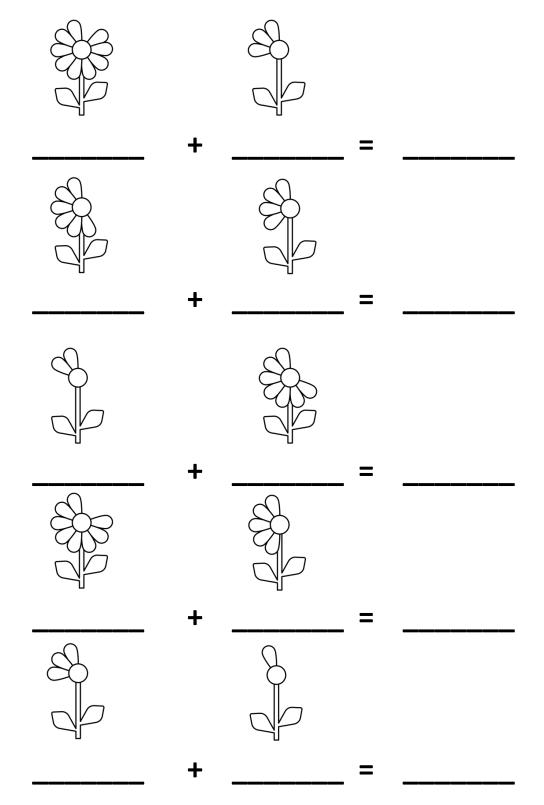
Write the number of petals on each flower below the flower. Add the



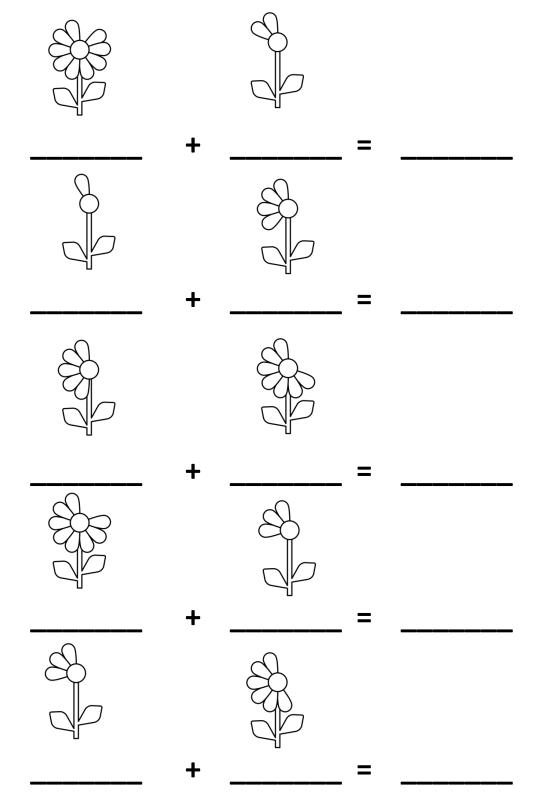
Terms of Use: Remember that all of my worksheets are for personal use. You cannot claim these worksheets or sell them as your own.

All the worksheets are the property of JDaniel4sMom.com

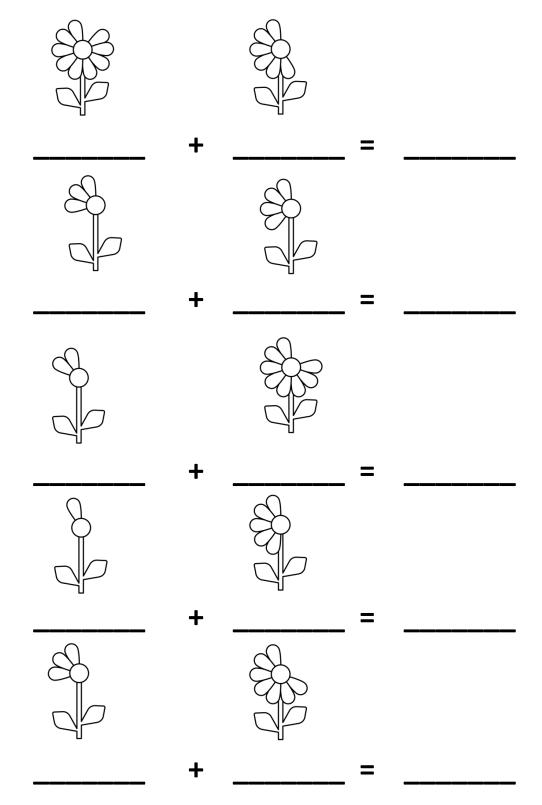
Write the number of petals on each flower below the flower. Add the number of both flowers together to find their sum of petals.



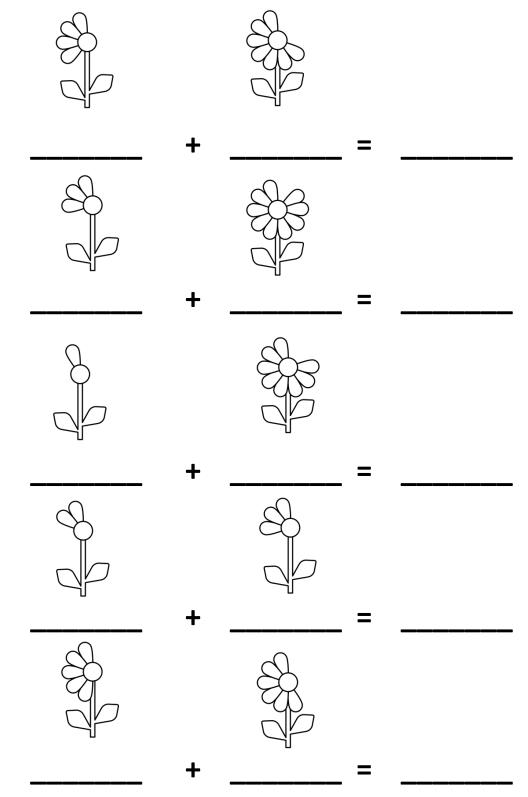
Write the number of petals on each flower below the flower. Add the number of both flowers together to find their sum of petals.



Write the number of petals on each flower below the flower. Add the number of both flowers together to find their sum of petals.



Write the number of petals on each flower below the flower. Add the number of both flowers together to find their sum of petals.





Thank you for this download I hope your children enjoy this JDaniel4's Mom resource.

You will find updates on my latest tools on the following:

Instagram: <u>https://www.instagram.com/jdaniel4smom</u> Facebook: <u>https://www.facebook.com/jdaniel4smom/</u> Twitter: <u>https://twitter.com/jdaniel4smom?lang=en</u> Pinterest: <u>https://www.pinterest.com/jdaniel4smom</u>

What is in the set?

4 Petal Addition Pages

Clip Art is from:

