
Farm STEM Challenge Building a Hay Bale Kicker

Created By Deirdre Smith of JDaniel4's Mom



Name:

Color each step of the algorithm as you complete it.

when run

Stack craft sticks.

Rubber band the two ends of the stack of sticks.

Now make a two stick stack.

Wrap a rubber band around one end of the two stick stack.

Slide the large stack in between the open end of the two stick stack.

Attach a spoon with a rubber band to the top stick in the two stick stack.

Hay Bale Kicker Challenge Building a Hay Kicker Catapult

Materials:

- Craft Sticks
- Rubberbands
- Plastic Spoon

Catapult Diagram with Supply Labels



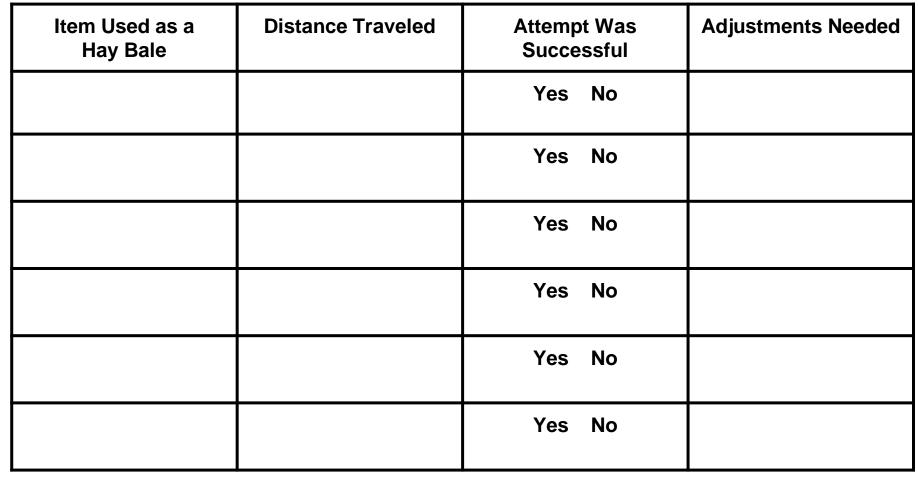
Name:

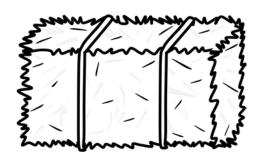
Hay Bale Kicker Challenge

Materials Needed:

- Hay Bale Kicker Catapult
- Hay Bale Item- Square Cereal, Bundle of Straws or Small Block
- Target Toy Truck, Toy Wagon or Plastic Container

Directions: Record the data from each hay bale kicker attempt in the chart below.







Thank you for downloading this set. I hope your children enjoy this JDaniel4's Mom resource.

You will find updates on my latest tools on the following:

Instagram: https://www.instagram.com/jdaniel4smom/
Facebook: https://www.facebook.com/jdaniel4smom/jdaniel4smom/
Pinterest: https://www.pinterest.com/jdaniel4smom/

What is in the set?

- Hay Bale Kicker Challenge- Building Page
- Hay Bale Kicker- Recording Page

Clip Art From:

