
# Five Little Speckled Frogs Algorithm Game Boards Created by Deirdre Smith of JDaniel4's Mom



Name:

## **Five Little Speckled Frogs Algorithm Game Board**

		End
Start		


		End
Start		


		End
Start		


		End
Start		

		End
Start		

		End
Start		







# How to Build Algorithms on These Game Boards

- There are a number of ways your children can complete the algorithm on each of the game boards.
- Your children will need to create a path with arrows or flies that begins with the word Start and stops at the word End.
- The path will need to go around the frogs.
- Before they work on their own, you will want to go through the first few steps with them. That will insure they know what they need to do.
- They will need to first decide what direction they will need to go to leave the Start box and head around next heart. They will draw or place an arrow or use a fly in the Start box that points in the direction they need to go. Next, they will decide what direction the need to go to move to next to box. That box will need an arrow draw or placed in an arrow or fly.
- When they are finished, have your children explain their algorithm to you.



Thank you for this download I hope your children enjoy this JDaniel4's Mom resource.

You will find updates on my latest tools on the following:

Instagram: <a href="https://www.instagram.com/jdaniel4smom">https://www.instagram.com/jdaniel4smom</a>

Facebook: https://www.facebook.com/jdaniel4smom/

Twitter: <a href="https://twitter.com/jdaniel4smom?lang=en">https://twitter.com/jdaniel4smom?lang=en</a>

Pinterest: <a href="https://www.pinterest.com/jdaniel4smom">https://www.pinterest.com/jdaniel4smom</a>

#### What is in the set?

- 3 Color Game Boards
- 3 Black and White Game Boards
- 2 Sets of Fly Arrows
- 1 Set of Traditional Arrows

#### Clip Art is from: