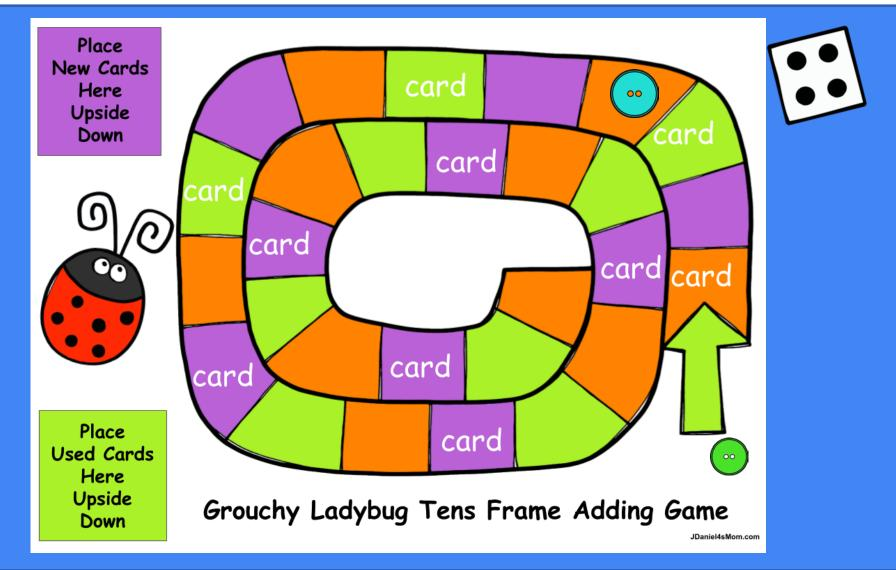
Grouchy Ladybug Tens Frame Adding File Folder Game

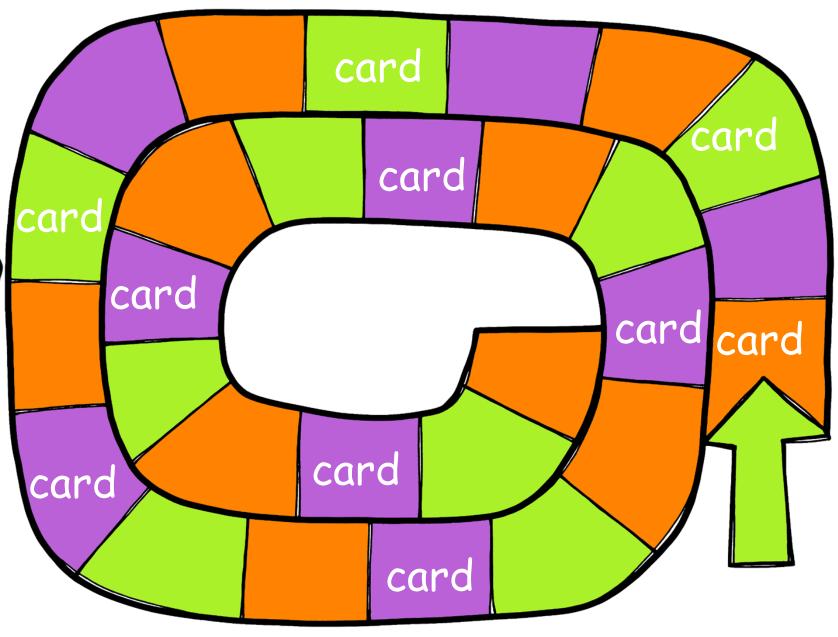


Created by Deirdre Smith of JDaniel4's Mom

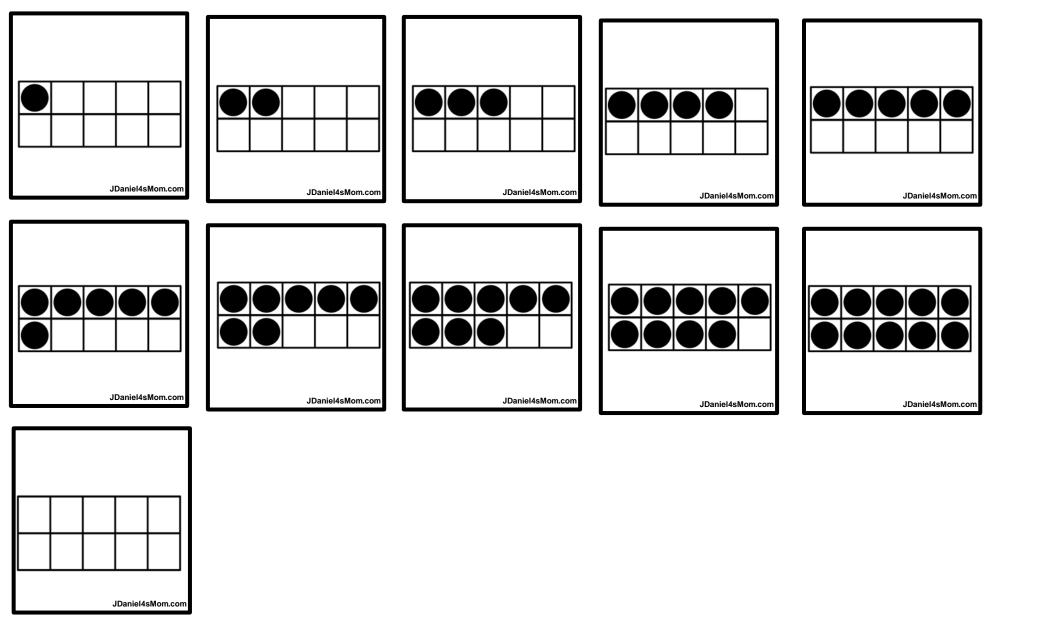
Place
New Cards
Here
Upside
Down



Place Used Cards Here Upside Down



Grouchy Ladybug Tens Frame Adding Game



Ladybug Math Game- Addition

- Children will place a marker (button, bottle cap, bread tag, etc.) on the word Start.
- Then they will take turns rolling a single die.
- After they roll the will move forward that number of spaces. If they space says card, they will pick up a card.
- All the cards display a tens frame. Children will say how many dots
 or square a filled on the frame. Then they will need to say how many
 more dots need to be added to equal ten. Finally, they will need to
 say the number sentence or equation their card represents.
- The child who reaches the word End first wins the game.



Thank you for this download I hope your children enjoy this JDaniel4's Mom resource.

You will find updates on my latest tools on the following:

Instagram: https://www.instagram.com/jdaniel4smom

Facebook: https://www.facebook.com/jdaniel4smom/

Twitter: https://twitter.com/jdaniel4smom?lang=en

Pinterest: https://www.pinterest.com/jdaniel4smom

What is in the set?

Gameboard

Clip Art is from:









