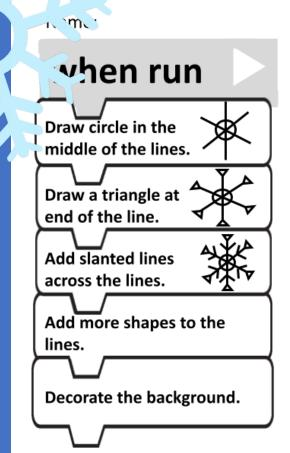

Drawing a Snowflake Based on an Algorithm

Created by Deirdre Smith of JDaniel4's Mom Clip Art from 🍇



Drawing a Snowflake Based on an Algorithm



JDaniel4sMor m

when run

Draw circle in the middle of the lines.



Draw a triangle at end of each line.

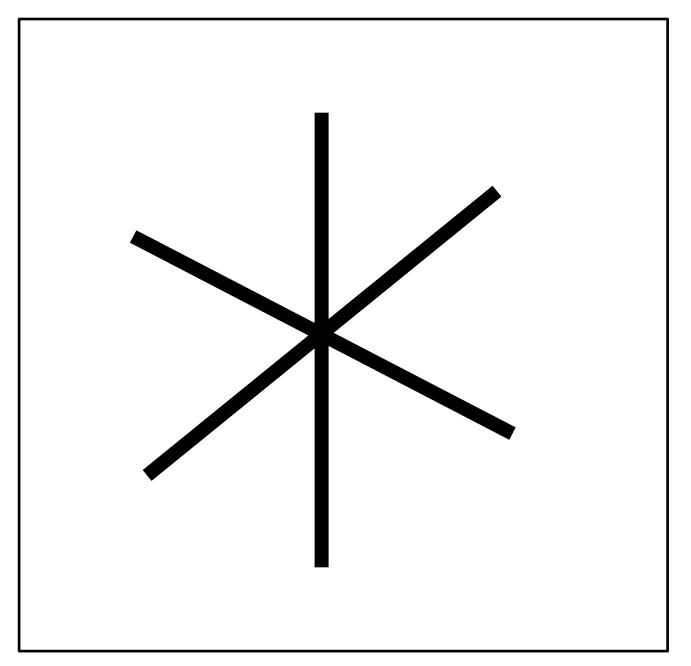


Add slanted lines across the lines.



Add more shapes to the lines.

Decorate the background.



Drawing a Snowflake Based on an Algorithm

when run

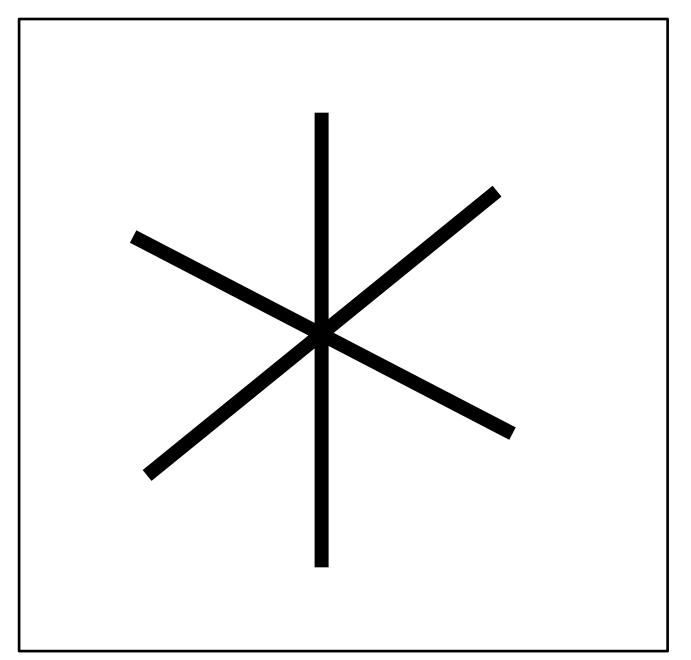
Draw circle in the middle of the lines.

Draw a triangle at end of each line.

Add slanted lines across the lines.

Add more shapes to the lines.

Decorate the background.



when run

Draw circle in the middle of the lines.



Draw a triangle at end of the line.




Add slanted lines across the lines.



Add more shapes to the lines.

Decorate the background.





Thank you for this downloading this set.

I hope your children enjoy this JDaniel4's Mom resource.

You will find updates on my latest tools on the following: Instagram: https://www.instagram.com/jdaniel4smom/
Facebook: https://www.facebook.com/jdaniel4smom/
Twitter: https://twitter.com/jdaniel4smom/
Pinterest: https://www.pinterest.com/jdaniel4smom/

What is in the set?

- •1 Snowflake Drawing Algorithm Page with Words and Pictures
- •1 Snowflake Drawing Algorithm Page with Words
- •1 Sample of a Completed snowflake Page

Clip Art from:

