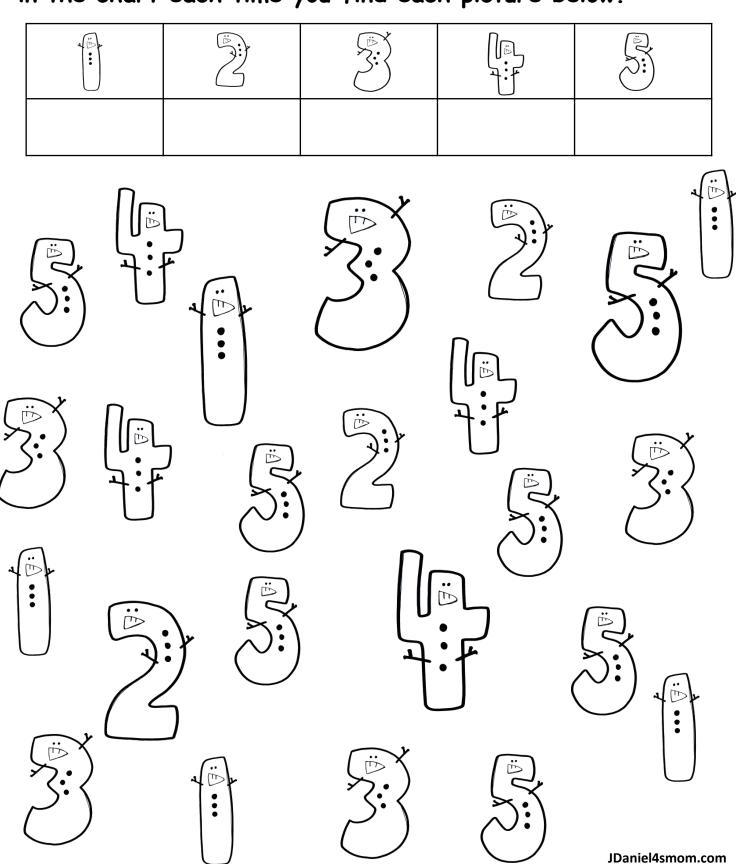
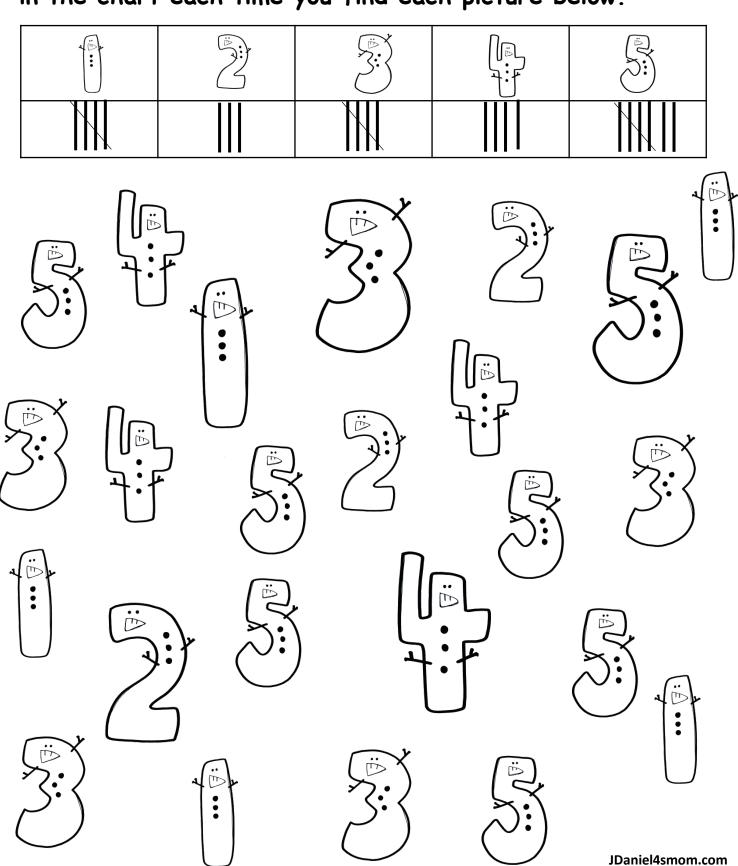



How many of each picture do you see? Place a tally mark in the chart each time you find each picture below.



How many of each picture do you see? Place a tally mark in the chart each time you find each picture below.



How many of each picture do you see? Place a number under each picture in the chart to show how many times you see it on the page.



How many of each picture do you see? Place a number under each picture in the chart to show how many times you see it on the page.

1		3:		₹ ? :
5	3	5	4	7
	٦			
				JDaniel4smom.com

How to Use This Activity Set

- You may want to go over the snowman numbers displayed on the I Spy pages. You can do that by going over the objects displayed in the chart at the top of the I Spy page.
- Then you will want to have your children figure out how many of each object there is displayed on the page.
- Your children can write the number of times they found each item with a number or a tally mark.
 There is one sheet for each way in the set.
- If you think your children will have trouble remembering that they have already counted an item you can have them color the object as they count or put an x on them.



Thank you for this downloading this set.

I hope your children enjoy this JDaniel4's Mom resource.

You will find updates on my latest tools on the following:

Instagram: https://www.instagram.com/jdaniel4smom

Facebook: https://www.facebook.com/jdaniel4smom/

Twitter: https://twitter.com/jdaniel4smom?lang=en

Pinterest: https://www.pinterest.com/jdaniel4smom

What is in the set?

- •2 B/W I Spy Snowmen Numbers
- •2 Answer Keys

Clip Art from:

