
Offline Coding Academy Woodland Animals

Created by Deirdre Smith of JDaniel4's Mom




(us) V. (us)		
		End
	* () 3 * ()	
	\$ A	
Start		

	the benes to go an	
		End
Start		



	End	
		The state of the s
Start		


	End	
Start		



		End
		The Solve of the second of the
Start		

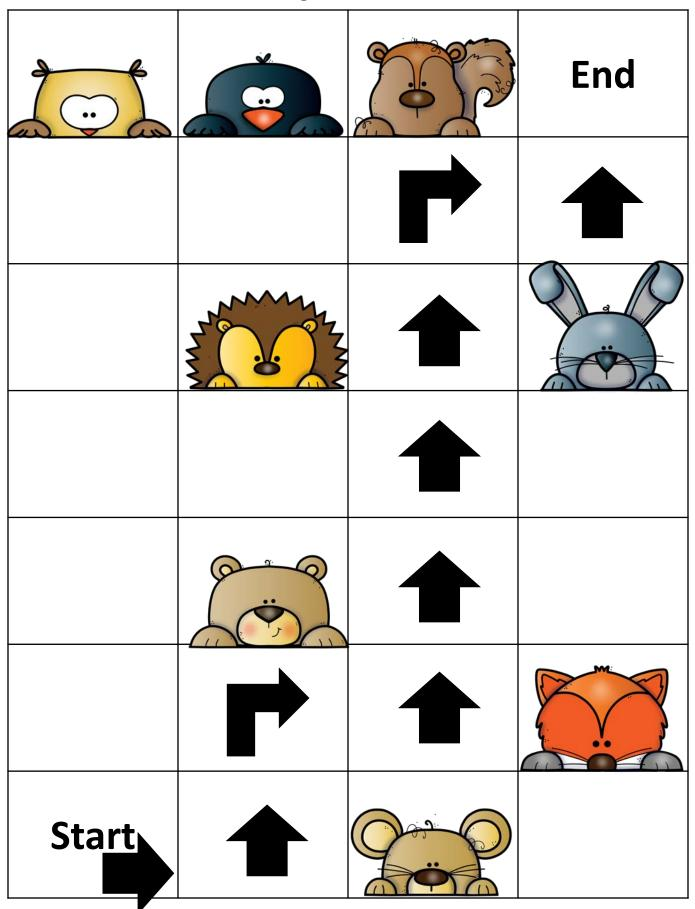
		End
Start		

Name:



		End
<u>a</u>	and Van	
	Z700073	
	₹ <u>Y</u> & <u>Y</u> \$	
	Ø : 0	
Start		


		End
Start		



ZY ON Z		End
Start		

		End
Start		

	3	End
Start		



How to Build Algorithms on These Game Boards

- There are a number of ways your children can complete the algorithm on each of the game boards.
- Your children will need to create a path with arrows that begins with the word Start and stops at the word End.
- The path will need to go around the woodland animals.
- Before they work on their own, you will want to go through the first few steps with them. That will insure they know what they need to do.
- They will need to first decide what direction they will need to go to leave the Start box and head around next woodland animals. They will draw or place an arrow in the Start box that points in the direction they need to go. Next, they will decide what direction the need to go to move to next to box. That box will need an arrow draw or placed in it.
- When they are finished have your children explain their algorithm to you.
- The answer key only features one of the possible algorithm for a given board.



Thank you for this downloading this set. I hope your children enjoy this JDaniel4's Mom resource.

You will find updates on my latest tools on the following:

Instagram: https://www.instagram.com/jdaniel4smom

Facebook: https://www.facebook.com/jdaniel4smom/

Twitter: https://twitter.com/jdaniel4smom?lang=en

Pinterest: https://www.pinterest.com/jdaniel4smom

What is in the set?

- 5 Black and White Game Boards
- 5 Color Game Boards
- 5 Answer Keys
- 1 Set of Printable Arrows

Clip Art From

