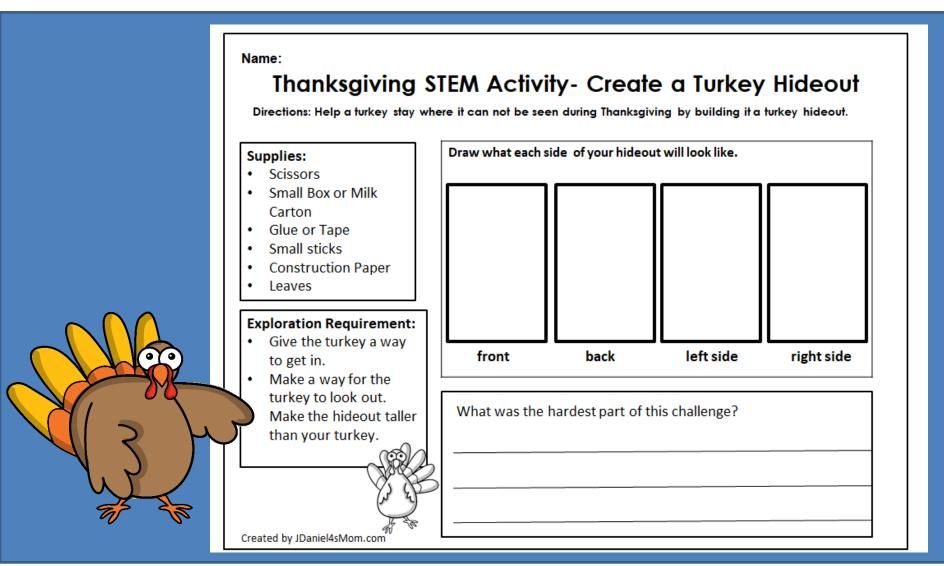
# Thanksgiving STEM Activity

Create a Turkey Hideout
Created by Deirdre Smith of JDaniel4's Mom
Clip Art from



#### Name:

## Thanksgiving STEM Activity- Create a Turkey Hideout

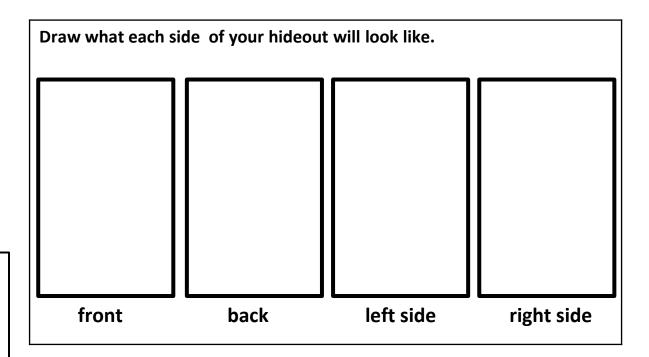
Directions: Help a turkey stay where it can not be seen during Thanksgiving by building it a turkey hideout.

#### **Supplies:**

- Scissors
- Small Box or Milk Carton
- Glue or Tape
- Small sticks
- Construction Paper
- Leaves


#### **Exploration Requirement:**


- Give the turkey a way to get in.
- Make a way for the turkey to look out.
- Make the hideout taller than your turkey.



What was the hardest part of this challenge?

Created by JDaniel4sMom.com







Thank you for this downloading this set.

I hope your children enjoy this JDaniel4's Mom resource.

You will find updates on my latest tools on the following:

Instagram: <a href="https://www.instagram.com/jdaniel4smom">https://www.instagram.com/jdaniel4smom</a>

Facebook: <a href="https://www.facebook.com/jdaniel4smom/">https://www.facebook.com/jdaniel4smom/</a>

Twitter: <a href="https://twitter.com/jdaniel4smom?lang=en">https://twitter.com/jdaniel4smom?lang=en</a>

Pinterest: <a href="https://www.pinterest.com/jdaniel4smom">https://www.pinterest.com/jdaniel4smom</a>

### What is in the set?

- •1 Thanksgiving Challenge Planning and Recording Page
- •1 Set of Colored Turkeys
- •1 Set of B/W Turkeys